




High Brightness Diffuse Back Light

FLDL-TP-Si85X77

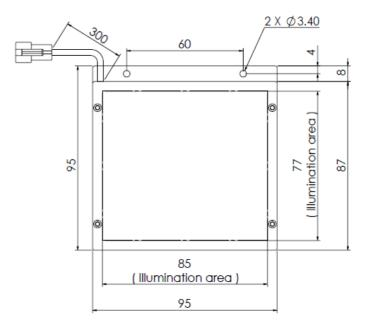
Lighting Picture

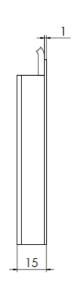
Lighting Dimension





Mechanical Information	
Casing Material	Aluminium + Diffuser
Storage Temperature Range	Temp 0-35°C, Humidity 20-85%
Weight	150g
Lighting Dimension, WxLxH	95.0 x 95.0 x 15.0 mm
IP Rating	IP 50





Unit in mm







Optical Information						
Led Color	RED (R24)	InfraRed (IR/IR24)	GREEN (G)	BLUE (B)	WHITE (W)	
Wavelength	626nm	850nm	525nm	470nm	xy=(0.31,0.32)	
Illumination (number of LED)	154	168	168	168	168	
Illumination Area		85 x 77 mm				
Led Package	SMD					
Eye Safety (EN 62471:2008)	Exempt Group					

IR	R24 IR24 G/B/W					
12\/ + 2%	24\/ + 29/					
12V ± 270		Z+V ± Z/0				
	≤ Vs ± 5%					
YES						
0.8.1/	22.0 V	10.6.V	21.0 V			
9.6 V	22.0 V	19.6 V	21.0 V			
0.60A (MAX)	0.56A (MAX)	0.30A (MAX)	0.48A (MAX)			
7.20 W	13.44 W	7.20 W	11.52 W			
55°C	60°C	55°C	65°C			
	9.8 V 0.60A (MAX) 7.20 W	12V ± 2% Since S	$\begin{array}{c ccccccccccccccccccccccccccccccccccc$			

Strobe Mode Specification	IR	R24 IR24 G/B/\					
Max. Lighting Supply Voltage	Pulsing at 12VDC to	Pulsing at 24VDC to 48VDC,					
(Constant voltage power supply)	24VDC,	0-10% Duty Cycle					
	0-10% Duty Cycle	Recommended at 36VDC					
	Recommended at 15VDC						
Pulse Current, (Max. 10msec)	4 FO A (MAY)	1 400 (MAX)	0.754 (MAX)	1 204 (MAX)			
(Constant current power supply)	1.50 A (MAX)	.50 A (MAX) 1.40A (MAX) 0.75A (MAX) 1.20A (MAX)					
Max. Trigger Pulse Duration, msec	10 msec						
Duty Cycle	0 - 10%						

Ordering Option	
FLDL-TP-Si85x77-R24/IR/IR24/G/B/W	With resistor to limit the current
FLDL-1F-3103X77-R24/IR/IR24/G/B/W	(Use in both constant voltage/ current power supply)
FLDL-TP-Si85X77-R24/IR/IR24/G/B/W-0	Internal resistor value= zero ohms
FLDL-17-3103X77-R24/IR/IR24/G/B/W-0	(only use in constant current power supply)







Connection		R				R24/IR24/G/B/W		
Connector Type (Default):	JST	ST SMR-02V			JST SMR-03V			
	Pin	Sigr	nal	Cable Color	Pin	Sig	inal	Cable Color
	1	LED) +	Black/White	1	LEI) +	Black/White
	2	LED - Black		Black	2	N.C.		
					3	LE	D -	Black
Cable Length out from lighting:	300 mm							

Additional Information	R/R24/IR24/G/B/W
Additional Cooling Method	Attached to machine part for better heat dissipation
Life span in continuous mode	20,000 hours
Life span in strobe light mode	
Lighting drop to 50% intensity	50,000 hours
(at 25°C ambient temperature)	
Intensity Controller Selection	PSA-Series, PSD-Series, LIC-Series
CE Conformity	YES
RoHS Compliance	YES
ISO 9001:2008	SG11/03751

Application	
Optimal Working Distance	5-100 mm





Disclaimer

IMPORTANT NOTICE:

ALL PRODUCT, PRODUCT DATA SHEET AND DATA ARE SUBJECT TO CHANGE WITHOUT NOTICE TO IMPROVE QUALITY, RELIABILITY, FUNCTION, DESIGN OR OTHERWISE.

Other disclaimers:

- 1) FALCON ILLUMINATION (M) SDN.BHD (termed as FALCON), its affiliates, agents, distributors and employees, and all persons acting on its or their behalf (FALCON collectively), disclaim any and all liability for any errors, inaccuracies or incompleteness contained in any datasheet or in any other disclosure relating to any product.
- 2) FALCON makes no warranty, representation or guarantee regarding the suitability of the products for any particular purpose or the continuing production of any product. To the maximum extent permitted by applicable law, FALCON disclaims:
 - (i) any and all liability arising out of the application or use of any product,
 - (ii) any and all liability, including without limitation special, consequential or incidental damages, and
 - (iii) any and all implied warranties, including warranties of fitness for particular purpose, non-infringement and merchantability.
- 3) Information and statements regarding the suitability of products for certain types of applications are based on FALCON's knowledge of typical requirements that are often placed on our products datasheet for generic applications. Such statements or information are not binding statements about the suitability of products for a particular application. It is the customer's responsibility to verify and/or validate that a particular product with the properties described in our product data sheet is suitable for use in a particular application.
- 4) Parameters provided in product datasheets and/or specifications may vary in different applications and performance may vary over time. All operating parameters, including typical parameters, must be verified and/or validated for each customer application by the customer's technical experts.
- 5) Except as expressly indicated in writing, FALCON I's products are not designed for use in medical, life-saving, or life-sustaining applications or for any other application in which the failure of the product could result in personal injury or death. Customers using or selling our products not expressly indicated for use in such applications do so at their own risk and agree to fully indemnify and hold FALCON and its distributors harmless from and against any and all claims, liabilities, expenses and damages arising or resulting in connection with such use or sale, including attorneys fees, even if such claim alleges that FALCON or its distributor was negligent regarding the design or manufacture of the part. Please contact authorized FALCON personnel to obtain written terms and conditions regarding products designed for such applications.

